

eSIM or SIM



| | TODO INCLUIDO 10 | TODO INCLUIDO 15 | TODO INCLUIDO 20 | TODO INCLUIDO 30 |
|-----------------------|---|---------------------|---------------------|---------------------|
| Price (for 28 days) | 10€ | 15€ | 20€ | 30€ |
| 4G Data | 50GB | 100GB | 150GB | 170GB |
| National Calls | Unlimited to landline and mobile phones | | | |
| International Calls* | 500 min | 1000 min | 2000 min | 2000 min |
| National SMS | 100 SMS | | | |
| EU Roaming | INCLUDED | | | |

*Countries included (81 countries)

Only landlines: Algeria, Argentina, Bolivia, Canada, Costa Rica, El Salvador, Panama, Russia, Taiwan, Turkey and Uruguay.

Landlines & Mobile: Australia, Austria, Bangladesh, Belgium, Brazil, Bulgaria, Cambodia, Chile, China, Colombia, Croatia, Cyprus, Czech Republic, Denmark, Egypt, Estonia, Finland, France, Gibraltar, Greece, Greenland, Hong Kong, Hungary, India, Indonesia, Ireland, Iceland, Israel, Italy, Japan, Kuwait, Laos, Latvia, Liechtenstein, Lithuania, Luxembourg, Malaysia, Mali, Malta, Morocco, Mexico, Moldova, Nigeria, Norway, Netherlands, New Zealand, Pakistan, Paraguay, Peru, Poland, Portugal, Puerto Rico, Dominican Republic, Romania, Senegal, Singapore, Slovakia, Slovenia, South Korea, Spain, Sweden, Switzerland, Thailand, United Kingdom, United States, Uzbekistan, Venezuela and Vietnam.

HOW TO ACTIVATE YOUR BUNDLE ON YOUR OWN

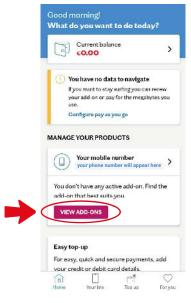




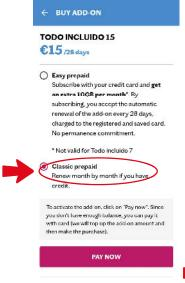


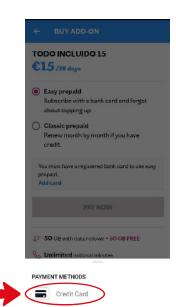


- 1. Download the **Lebara App** on your phone.
- 2. Open the App.
- 3. The first time you log in, you'll need to create your credentials. To do this, click on: 'Forgot your password?'
- 4. Enter your Spanish Phone Number.
- 5. You will receive an SMS with a link to reset your password.
- 6. Now, you can log into your account.
- 7. Once you are inside the app, logged into your account, you need to:









Click on 'VIEW ADD-ONS'

Select your plan

Select your payment method

Pav